

C65 Divetimer Special Edition

Owner's Handbook



Time on your side

Your Christopher Ward watch has been designed in Britain and engineered in Switzerland by highly talented craftspeople. This ensures not only accurate and precise timekeeping, but also brings a real pride of ownership that only watches of the highest quality standards can hope to deliver.

You have made an investment, a good one, and the aim of this manual is to help you make the most of that investment in what we hope will be a lifetime of ownership.

Mike France CEO & co-founder



A watch is the most convenient and beautiful way of telling the time.

But when you're exploring the ocean depths, it has to be much more than that. Hundreds of meters under the surface, reliability and accuracy are matters of life and death.

And that's the provenance behind your C65 Divetimer Special Edition.

As you'll be aware, the dial carries a decompression scale to help you calculate decompression stops as you ascend from a deep dive. And while we wouldn't advise using it when you're underwater, it's a brilliant planning tool – with a remarkable history. Decompression scales appeared on watches in 1962 when Dr Hannes Keller – physicist, mathematician and extreme diver – attempted the world deep-sea dive record. Not only did he require a watch to keep track of his time underwater, but he also needed a decompression table that let him calculate how long his stops had to be.

The result was a watch, made by Vulcain, that had a decompression scale printed on the dial. And that scale is now found on the face of your C65 Divetimer Special Edition.

While you might not spend your leisure time exploring, say, the Pacific's mega-deep Mariana Trench, it's good to know that if you did, you'd be able to do so with confidence. And in style.

Features

- Swiss made
- 19 jewel hand-wound movement
- 42-hour power reserve
- Christopher Ward 'Colimaçoné' finish on movement
- Anti-shock system
- Brushed and polished Light-catcher™ stainless steel case
- Screw-down crown stamped with twin flag motif

- Unidirectional steel bezel with aluminium insert
- Anti reflective glass box sapphire crystal
- Central hacking seconds hand
- Sunray finished dial, with printed decompression scale
- Polished markers
- Super-LumiNova[®] X1 BL C1-filled hands and indexes

- Signature Trident counter-balance on seconds hand
- Screw-down deep stamped caseback with Trident motif
- Unique engraved serial number
- Eco-friendly luxury presentation case and owner's handbook

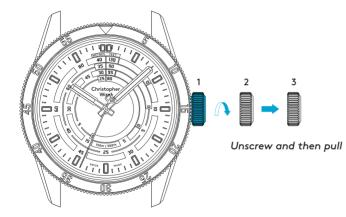
Calibre	Sellita SW210
Case	316L Stainless steel
Diameter	41mm
Height	11.55mm
Lug to lug	47.1mm
Weight	65g
Water resistance	15 ATM (150 metres)
Vibrations	28,800 per hour (4Hz)
Timing tolerance	-20/+20 seconds per day
Strap width	22mm



Setting the time

For a superior water resistance your crown is of the screw-down type. The crown should sit flush to the case (position 1) in order to maintain water resistance.

 First unscrew the crown anti-clockwise from the case to position
2 for winding in power. Wind in a clockwise direction to re-power the watch. Your C65 Divetimer Special Edition has a maximum power reserve of 42 hours when fully wound. • Pull gently into position **3**. This position is used for handsetting and stopping of the seconds hand. For precise time setting it is recommended to pass beyond the desired minute and to set the hand backwards.



Crown screw-down position
Manual winding
Time setting

Diving with your watch

If using the bezel for a dive and let's say the recognised maximum "no-stop time" is 55 minutes, then in this example (shown right) the time at the surface immediately before the dive is 10.08am. However the bezel marker is at the 12.00 hr position.

- Move the bezel marker anti-clockwise so that it aligns with the 8 minute position.
- You can now read that the 55 minute no decompression limit will occur at 3 minutes past the next hour.

How to use your watch's decompression scale

A decompression scale is a reference tool for divers to consult before they take to the water. It enables you to work out how long your decompression stops should be – depending on how far down you'll go and how long you'll stay there.

Say you're planning on diving at 30m for 35 minutes. Go to the concentric ring with '30/95' printed at the top and follow it around until you hit the 35-minute index on the 'regular' part of the dial. You can see that your decompression stop should be 15 minutes. You'll also notice some circular orange bands. These tell you the no decompression limit for each depth. If you choose to dive to 25m/80ft, the orange band goes to the 35-minute mark on the dial, which is how long you can dive at this depth without taking a decompression break.





No decompression limit

Start of dive

PLEASE NOTE:

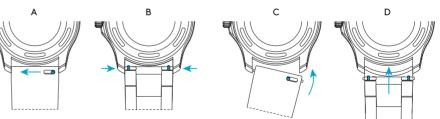
It is always useful and best practice to make a note on a dive slate before entering the water and to carry a set of dive tables should the dive plan change during the course of a dive. A safety stop for 3 to 5 minutes at 15ft is recommended at the end of all dives. A safety stop for 3 minutes at 15ft is required any time you come within 3 pressure groups of a no decompression limit, and for any dive to a depth of 100ft or deeper. How to operate your C65 Divetimer Special Edition

Straps and bracelets

As you would expect, we place as much emphasis on the quality of our straps and bracelets as we do our watches. We only use the finest materials in our straps, with quick-release pins also included for your convenience.

The following guidelines explain how easy it is to use, adjust and replace your Christopher Ward strap or bracelet. Using the quick-release pins on your strap/bracelet

 Locate the quick-release pin (or pins) on your strap (A) or bracelet (B). Pull the pin(s) inwards to detach. To reattach your strap (C) or bracelet (D), pull the pin(s) inwards, and align the spring bars so that they click securely into the lug holes on each side.

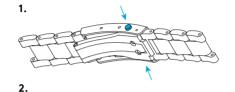


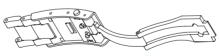
How to use the micro adjustment on your bracelet

1. Press buttons to release.

2. Pull open the clasp.

- **3.** There are five micro adjustment positions, which allows for a maximum extension of 8.4mm. To extend, pull the lever to unlock and simultaneously pull on the bracelet into the desired position.
- **4.** To shorten, simply push the bracelet back into the clasp.









Water resistance

Although your watch has been through vigorous static pressure testing, it is worth remembering that there are many variables that can affect the water resistance of your watch. For instance, arm movements during swimming and the sudden impact of diving and water sports will drastically increase the pressure the watch is under.

Wearing your watch in the bath, shower, or sauna can also have an effect as a rapid increase in temperature can cause seals to expand and in extreme cases, malfunction or create condensation. For these reasons, the water resistance rating of your watch (as shown) should only ever be considered a guideline and we strongly recommend they are always adhered to.



1 ATM (10 metres)

Safe to wear your watch while washing your hands with tap water



15 ATM (150 metres)

Safe to use while snorkelling in

open water



100 ATM (1000 metres) Professional deep sea diving



3 ATM (30 metres) Washing your car and/or general hose pipe usage



30 ATM (300 metres) Ideal for experienced divers and

Ideal for experienced divers and those practising scuba-diving



5 ATM (50 metres)

Water resistant to most household shower units



60 ATM (600 metres)

Professional divers, experiencing prolonged exposure underwater

60|60 Guarantee

Your watch is constructed from the finest components and materials available including one of Switzerland's finest mechanical movements. As with all watches of this quality, with the right care and attention, your new Christopher Ward watch has the potential to become an heirloom piece giving further joy to future generations.

It's for this reason we have created our industry leading approach to after-sales care, starting with our famous 60160 Guarantee which remains the most comprehensive guarantee in the world of watchmaking.

60 Day Free Returns

Our success depends on you being completely happy with your new Christopher Ward watch. You have up to 60 days from despatch to return your watch, with free shipping, and receive a replacement or full refund, for which the watch must be in perfect, unworn condition and accompanied by all its original packaging and paperwork.

60 Month Movement Guarantee

Your watch has a top-quality precision engineered Swiss movement – but if it develops a movement fault within 5 years, and has been serviced by us at the recommended interval (within a maximum of 4 years from date of despatch), we will repair it for free under warranty. Not all mechanical problems or quartz battery replacements are

5

considered movement faults and your watch will need to be sent to us for diagnosis and service history checks, before processing a repair under warranty.

Servicing and Repairs - the Christopher Ward way...

Our innovative approach to service and repair means that having your watch attended to doesn't mean months of waiting followed by an exorbitant bill. We have developed a quick, easy and affordable expert service and repairs process that doesn't cost the earth and has the watch back where it belongs – on your wrist – in reasonable time.

We recommend you service your watch at intervals of 3-4

years to keep it in peak condition and to maintain your **60 month guarantee**. If your watch develops an issue within 60 months of despatch, we will first check its service history before progressing a repair. If you have not had your watch serviced at the recommended interval, we will not cover the cost of the repair under warranty, and will recommend a maintenance service in addition to any repair work due.

PLEASE NOTE:

The 60|60 Guarantee does not cover accidental damage. Any service or repair by a third party retailer will void your 60|60 Guarantee. For more details, please visit our website.

Keeping in touch with Christopher Ward

From small beginnings just 17 years ago (our first workshop was actually a refurbished chicken shed!), Christopher Ward has won a worldwide following and can justifiably claim to manufacture the most affordable luxury watches in the world. For many, the philosophy behind the brand, of trying to put luxury watches within the reach of everyone, is as smart as the watches themselves. The very open approach of the business sees Mike and Peter, as well as the rest of the team, spending lots of time communicating personally with customers – listening to feedback which helps us continually improve as we grow. As the owner of a Christopher Ward watch, if you ever need to get hold of us we are at your service. There is always something new on our website, across our social media communities and on the Christopher Ward Forum – informative and fun, these are the best places to join the conversation about the latest new releases, news and offers in the world of Christopher Ward.

Head office

1 Park Street, Maidenhead, Berkshire SL6 1SL United Kingdom

Customer support

UK and EU Tel: +44 (0)1628 763040 US Tel: +1 (877) 380 2288 ROW Tel: +1 (877) 380 2288 customerservices@christopherward.co.uk technical@christopherward.co.uk

christopherward.com

