

# Time on your side...

Your Christopher Ward watch has been designed and engineered by highly talented craftspeople to ensure not only accurate and precise timekeeping but also to bring a real pride of ownership that only luxury items of the highest quality can ever hope to deliver.

You have made an investment, a good one, and the aim of this handbook is to help you make the most of that investment during what I hope will be a lifetime of ownership.



Christopher Ward

#### Contents

C60 Trident Chronograph Pro 600	2-
Technical information	4-
How to operate your C60 Trident Chronograph	6–1
Our watch care programme	1
Keeping in touch	1

# C60 Trident Chronograph Pro 600

Built to the most exacting standards, the C60 Trident Chronograph Pro 600 is a watch created for diving professionals that even non-swimmers will covet.

The boldness of the deep navy and metallic yellow dial design catches the eye immediately and upon closer inspection it is easy to be impressed with the intricacies of what may be our most detailed dial to date. Worthy of special attention is the 60 seconds sub-dial which "breathes" via a rotating disc behind a cut-out display delivering ease of reading for the diver as well as a fascinating appeal for the more casual wearer.

The uni-directional ceramic bezel has been enhanced with the professional diver in mind by the addition of a full minute-track, and a better defined font for the numerals which are filled with high-grade Super-Luminova® for outstanding luminosity.

Engineered to resist water at up to depths of 600 metres (2000 feet) the fluid contours of the Trident case, which also incorporates an automatic helium release valve, surround one of the most reliable and robust chronograph movements, the self-winding ETA Valjoux 7750.

All told, therefore, this is a remarkable watch that signals another milestone in an unfolding story that positions Christopher Ward in the vanguard of British watch design.



### Technical information

### **Features**

- Swiss made
- 25 jewel self-winding elaboré-grade mechanical chronograph
- 48 hour power reserve
- Hour, minute, second and date calendar with 60 seconds, 30 minutes and 12 hours chronograph indication
- Anti-shock system
- Screw-in crown and chronograph pushers
- Uni-directional zirconia (ZrO<sub>2</sub>) ceramic bezel
- Integrated automatic helium release valve
- 3.4mm anti-reflective sapphire crystal
- Super-Luminova® dial indexes, hands and bezel markers
- Breathing regulator-inspired small second disc
- Deep blue and yellow guilloche wave pattern dial

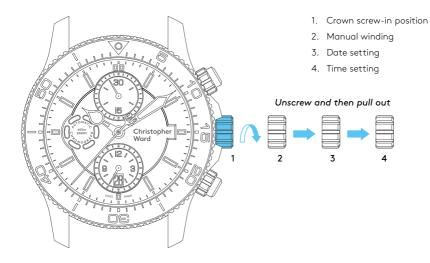
- Signature Trident counter-balance on seconds hand
- Screw-down deep-stamped 3D backplate
- Unique engraved serial number

### **Technical**

Diameter:	43mm
Height:	17.10mm
Weight:	131g
Calibre:	ETA 7750
Case:	316L stainless steel
Water Resistance:	60 ATM (600 metres)
Vibrations:	28,800 per hour (4 Hz)
Timing Tolerance:	±15 seconds per day
Lug to lug:	51.5mm
Strap:	22mm



# Setting the time/date



For a superior water resistance your crown is of the screw-in type. The crown should sit flush to the case (position 1) in order to maintain water resistance.

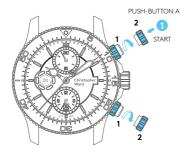
- First unscrew the crown anti-clockwise from the case to position 2 for winding in power. Wind in a clockwise direction to re-power the watch. Your C60 Trident has a maximum power reserve of 48 hours when fully wound. Normal wearing will allow the rotor to start re-powering the watch over time after putting it on your wrist.
- For rapid date correction pull gently into position
  3 and turn in a clockwise direction.
- Pull gently into position 4 for handsetting and stopping of the second hand. For precise time setting it is recommended to pass beyond the desired minute and to set the hand backwards.

PLEASE NOTE: Date correction should not be carried out between 20.00 hr and 02.00 hr as the watch gearing will already be aligning itself to change the date.

You must always ensure the crown is fully tightened before any use in water to prevent moisture from entering the case.

# Timing functions

### Start



First unscrew the pushers anti-clockwise from the case into position **2** for starting, stopping, restarting and resetting the timing mode.

Press push-button A to start timing.

### Stop



To stop the timing, press push-**button A** once more and read the 3 chronograph counters, for example: 2 hours/10 mins/8 seconds.

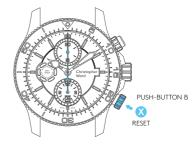
### Restart/Stop



To restart the timing, press push-**button A** again (timing is resumed).

To stop timing press push-**button A** and read the 3 chronograph counters: 3 hours/20 mins/20 seconds.

### Reset



To reset the timing, press push-**button B** (The 3 chronograph hands will be reset to their zero positions).

NOTE: Do not operate the chronograph pushers under water in order to prevent water entering the mechanism. The pushers should sit flush to the case (position 1) in order to maintain water resistance.

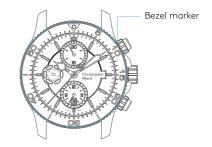
### The bezel

If using the bezel for a dive and let's say the recognised maximum "no-stop time" is 55 minutes, then in this example (shown right) the time at the surface immediately before the dive is 10.09am.

However the bezel marker is at the 12.00 hr position.

- Move the bezel marker anti-clockwise so that it aligns with the 9 minute position.
- You can now read that the 55 minute no decompression limit will occur at 4 minutes past the next hour.

PLEASE NOTE: It is always useful and best practice to make a note on a dive slate before entering the water and to carry a set of dive tables should the dive plan change during the course of a dive. A safety stop for 3 to 5 minutes at 15ft is recommended at the end of all dives. A safety stop for 3 minutes at 15ft is required any time you come within 3 pressure groups of a no decompression limit, and for any dive to a depth of 100ft or deeper.







# Straps and bracelets

As you would expect, we place as much emphasis on the quality of our straps and bracelets as we do our watches. We only use the finest leathers for our straps. Similarly, we only use the finest metals in the construction of our bracelets, all of which are precision engineered for durability, efficiency and comfort.

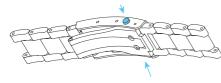
The following guidelines explain how easy it is to use and adjust your Christopher Ward strap or bracelet.

### Leather strap with Bader deployment

Press to release. 2. Pull open the clasp and locate the opening. Thread the strap through the opening to the desired position. Close the clasp.

### Integrated bracelet with micro adjustment

1. Press buttons to release.



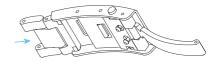
2. Pull open the clasp.



 There are five micro adjustment positions, which allows for a maximum extension of 8.4mm. To extend, pull the lever to unlock and simultaneously pull on the bracelet into the desired position.



4. To shorten, simply push the bracelet back into the clasp.



### Water resistance

Although your watch has been through vigorous static pressure testing, it is worth remembering that there are many variables that can affect the water resistance of your watch.

For instance, arm movements during swimming and the sudden impact of diving and water sports will drastically increase the pressure the watch is under. Wearing your watch in the bath, shower, or sauna can also have an effect as a rapid increase in temperature can cause seals to expand and in extreme cases, malfunction or create condensation.

For these reasons, the water resistance rating of your watch (as shown) should only ever be considered a guideline and we strongly recommend they are always adhered to.



### 1 ATM (10 metres)

Safe to wear your watch while washing your hands with tap water.



### 3 ATM (30 metres)

Washing your car and/or general hose pipe usage.



### 5 ATM (50 metres)

Water resistant to most household shower units.



### 15 ATM (150 metres)

Safe to use while snorkelling in open water.



### 30 ATM (300 metres)

Ideal for experienced divers and those practising scuba-diving.



### 60 ATM (600 metres)

Professional divers, experiencing prolonged exposure underwater.



# 100 ATM (1000 metres)

Professional deep sea diving.

## Our watch care programme

Your watch is constructed from the finest components and materials available including one of Switzerland's finest mechanical movements. As with all watches of this quality, with the right care and attention, your new Christopher Ward watch has the potential to become an heirloom piece giving further joy to future generations. It's for this reason we have created our industry leading approach to after-sales care, starting with our famous 60|60 Guarantee which remains the most comprehensive guarantee in the world of watchmaking.

Visit our website for more details about our 60|60 Guarantee and Service and Repair Programme.

#### 60|60 Guarantee

#### 60 Day free returns

Our success depends on you being completely happy with your new Christopher Ward watch. You have up to 60 days to return your watch, absolutely free of charge, and receive a replacement or full refund by return so long as it has not been worn and is returned in box-perfect condition.

#### 2. 60 Month movement guarantee

Your watch, at its heart, has a top quality precision engineered Swiss movement—so it's very unlikely to give you problems with the minimum amount of care and attention, including a regular service. We recommend you return your watch to us every 3/4 years for a service, so our expert technicians can keep your fine timepiece in peak condition.

#### Servicing and repairs...the Christopher Ward way...

Our innovative approach to servicing and repairing your Christopher Ward watch means that having your watch serviced or repaired doesn't mean months of waiting followed by an exorbitant bill –which is more or less the experience guaranteed by every other luxury watch brand. We have developed an easy, quick and affordable expert service and repairs programme that doesn't cost the earth and has your watch back where it belongs—on your wist—in double-quick time.

# Keeping in touch with Christopher Ward

From small beginnings just a few short years ago (our first workshop was actually a refurbished chicken shed!), Christopher Ward has won a worldwide following for his eponymous watch brand and can justifiably claim to manufacture the most affordable luxury watches in the world.

For many, the philosophy behind the brand, of trying to put luxury watches within the reach of everyone, is as attractive as the watches themselves, as is the very open approach of the business which means that Chris and the team spend a lot of time communicating personally with our customers—many of whom have become friends.

As the owner of a Christopher Ward watch, if ever you need to get hold of us we are at your service. We have listed some useful contact details on the back cover.

There is also always something new going on at our website at www.christopherward.co.uk and, if you haven't already discovered the independent forum dedicated to our brand at www.christopherwardforum.com we would recommend a visit. Informative and fun, it's a great place to hear the unexpurgated view of Christopher Ward.



#### **Head Office**

1 Park Street, Maidenhead, Berkshire SL6 1SL United Kingdom

### Customer Services

UK: +44 (0)1628 763040 USA: +44 (0)1.877.226.8224 customerservices@christopherward.co.uk technical@christopherward.co.uk

christopherward.co.uk