# Time on your side...

Your Christopher Ward watch has been designed and engineered by experts to ensure not only precise timekeeping, but also to give you a sense of pride whenever you wear it.

You've made an investment, a good one, and the aim of this handbook is to help you make the most of it during what I hope will be a lifetime of ownership.



Christopher Ward

#### Contents

C1 Grand Malvern 5 Day Automatic	2-3
Technical information	4-5
How to operate your C1 Grand Malvern 5 Day Automatic	6–10
Our watch care programme	11
Keeping in touch	12

## C1 Grand Malvern 5 Day Automatic

Back in 2014, our in-house movement Calibre SH21 was unleashed on an unsuspecting public. Released by a British watch company that had only started out a decade earlier ("What gives you the licence to do that?", the CEO of a very large Swiss watch brand would later ask), Calibre SH21 proved that if Christopher Ward was here to stay, we'd do so entirely on our own terms.



The watch that launched Calibre SH21 was the C9 5 Day Automatic; the C1 Grand Malvern 5 Day Automatic is our follow up to that industry-subverting model. Using a domed opalin finish – used by many premium watchmakers as an upgrade on white due to the way it captures the light – the C1's dial is characterised by alternating indexes, with polished numerals at 12 and 6 o'clock. Our Grand Malvern case design is also present, its blend of tactile lines and polished and brushed surfaces creating a graceful and slimmer profile on the wrist.

The star of the show, though, is Calibre SH21. A horological masterpiece thanks to its 120 hour power reserve and chronometer-certified timekeeping, it has also been embellished with extra detailing. A skeletonised bridge – engraved with our awardwinning twin flag pattern – reveals SH21's twin barrels inside, while the bridge has been embossed with our name. The result perfectly summarises just how far Christopher Ward has come since those early days operating out of a chicken shed in 2005!



## **Technical information**

#### **Features**

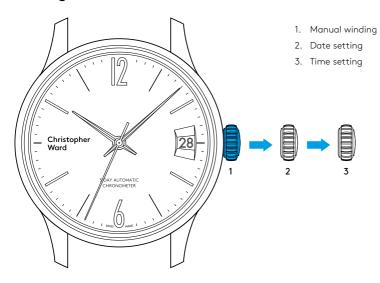
- Swiss made
- COSC certified in-house movement
- 31 jewel self-winding mechanical movement
- 120 hour power reserve
- Unique twin-flag engraving over 'Colimaçoné' finish on the rotor
- Wide aperture date window
- Push-down crown with twin flag motif
- Anti-reflective domed sapphire crystal
- Domed opalin dial
- Exhibition backplate with unique engraved serial number
- Italian Shell Cordovan strap with Bader deployment or 'Milanese' mesh bracelet

#### Technical

Diameter:	40.5mm
Height:	12.8mm
Weight:	62g
Calibre:	SH21 Automatic Chronometer
Case:	316L stainless steel
Water Resistance:	3 ATM (30 metres)
Vibrations:	28,800 per hour (4Hz)
Timing tolerance:	-4/+6 secs per day
Lug to lug:	48.55mm
Strap:	20mm



# Setting the time/date



The crown should sit flush to the case (position 1) in order to maintain water resistance. To re-power the watch after a period of non-use, simply wind the crown in a clockwise direction.

- For rapid date correction pull gently into position 2 and turn in a clockwise direction.
- For setting the time pull gently into position 3
  and turn anti-clockwise to advance the time.
   For precise time setting it is recommended to
  pass beyond the desired minute and to set the
  hand backwards.
- Push the crown back to position 1.

#### PLEASE NOTE:

When handsetting and manually advancing the hands clockwise, the second hand will stay stationary, but the second hand may jump backwards when the hands are rotated counter clockwise. The second hand will return to its original position when the crown is released.

Date correction should not be carried out between 20.00 hr and 02.00 hr as the watch gearing will already be aligning itself to change the date. The crown should always be pushed in after adjustment, and it is best to do so from position 3 to avoid advancing beyond the desired date.

## Straps and bracelets

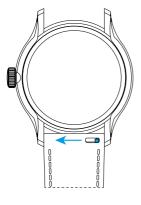
As you would expect, we place as much emphasis on the quality of our straps and bracelets as we do our watches. We only use the finest leathers for our straps. Similarly, we only use the finest metals in the construction of our bracelets, all of which are precision engineered for durability, efficiency and comfort.

The following guidelines explain how easy it is to use and adjust your Christopher Ward strap.

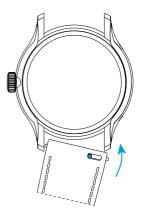
### Leather strap with Bader deployment

Press to release. 2. Pull open the clasp and locate the opening. Thread the strap through the opening to the desired position. Close the clasp.

### Using the quick-release pins on your strap



Locate the quick-release pin on your strap.
 Pull the pin to the side to detach your strap.



To reattach your strap, align the pins to the lug holes and click the strap into position. Repeat for the other side.

### Water resistance

Although your watch has been through vigorous static pressure testing, it is worth remembering that there are many variables that can affect the water resistance of your watch.

For instance, arm movements during swimming and the sudden impact of diving and water sports will drastically increase the pressure the watch is under. Wearing your watch in the bath, shower, or sauna can also have an effect as a rapid increase in temperature can cause seals to expand and in extreme cases, malfunction or create condensation.

For these reasons, the water resistance rating of your watch (as shown) should only ever be considered a guideline and we strongly recommend they are always adhered to.



### 1 ATM (10 metres)

Safe to wear your watch while washing your hands with tap water.



#### 3 ATM (30 metres)

Washing your car and/or general hose pipe usage.



#### 5 ATM (50 metres)

Water resistant to most household shower units.



#### 15 ATM (150 metres)

Safe to use while snorkelling in open water.



#### 30 ATM (300 metres)

Ideal for experienced divers and those practising scuba-diving.



#### 60 ATM (600 metres)

Professional divers, experiencing prolonged exposure underwater.



## 100 ATM (1000 metres)

Professional deep sea diving.

## Our watch care programme

Your watch is constructed from the finest components and materials available including one of Switzerland's finest mechanical movements. As with all watches of this quality, with the right care and attention, your new Christopher Ward watch has the potential to become an heirloom piece giving further joy to future generations. It's for this reason we have created our industry leading approach to after-sales care, starting with our famous 60|60 Guarantee which remains the most comprehensive guarantee in the world of watchmaking.

Visit our website for more details about our 60|60 Guarantee and Service and Repair Programme.

#### 60|60 Guarantee

#### 1. 60 Day free returns

Our success depends on you being completely happy with your new Christopher Ward watch. You have up to 60 days to return your watch, absolutely free of charge, and receive a replacement or full refund by returnso long as it has not been worn and is returned in perfect condition.

#### 2. 60 Month movement guarantee

Your watch, at its heart, has a top quality precision engineered Swiss movement—so it's very unlikely to give you problems with the minimum amount of care and attention, including a regular service. We recommend you return your watch to us every 3/4 years for a service, so our expert technicians can keep your fine timepiece in peak condition.

#### Servicing and repairs...the Christopher Ward way...

Our innovative approach to servicing and repairing your Christopher Ward watch means that having your watch serviced or repaired doesn't mean months of waiting followed by an exorbitant bill – which is more or less the experience guaranteed by every other luxury watch brand. We have developed an easy, quick and affordable expert service and repairs programme that doesn't cost the earth and has your watch back where it belongs – on your wrist – in double–quick time.

## Keeping in touch with Christopher Ward

From small beginnings just a few short years ago (our first workshop was actually a refurbished chicken shed!), Christopher Ward has won a worldwide following for his eponymous watch brand and can justifiably claim to manufacture the most affordable luxury watches in the world.

For many, the philosophy behind the brand, of trying to put luxury watches within the reach of everyone, is as attractive as the watches themselves, as is the very open approach of the business which means that Chris and the team spend a lot of time communicating personally with our customers—many of whom have become friends.

As the owner of a Christopher Ward watch, if ever you need to get hold of us we are at your service. We have listed some useful contact details on the back cover.

There is also always something new going on at our website at www.christopherward.co.uk and, if you haven't already discovered the independent forum dedicated to our brand at www.christopherwardforum.com we would recommend a visit. Informative and fun, it's a great place to hear the unexpurgated view of Christopher Ward.